APD70A-6





CSA POWER

70 kVA / 56 kW POWERED by AKSA

DIESEL GENERATING SET 480/277V, 440/254V, 380/220V, 220/127V-60 Hz

MODEL			AK-56
Power Pf. 0.8	Standby	kVA	70
		kW	56
	Prime	kVA	65
		kW	52

Standby : Continuous running at variable load for duration of an emergency. No overload is permitted on these ratings. In accordance with ISO 3046. Prime : Continuous running at variable load for unlimited periods with 10% overload available for 1 hour in any 12 hour period. In accordance with ISO 8528,ISO 3046.

✓ High quality, reliable and complete power unit

- ✓ Compact design
- ✓ Easy start and maintenance possibility
- ✓ Every generating set is subject to a comprehensive test program which includes full load testing, checking and provision of all control and safety shut down functions testing
- ✓ Fully engineered with a wide range of options and accessories: Canopy, sound proof canopy and on-road trailer





Manufacturer reserves the right to make changes in model, technical specifications, color, equipment and accessories without prior notice.

ENGINE

AKSA					
Model		A4CRX46T			
Engine Power Output	kWm	75			
at rated rpm	HP	100.5			
Aspiration and Cooling		Turbocharged			
Total Displacement	Litre	4.58			
No. of Cylinders and Build		4 – Inline			
Engine Speed	rpm	1800			
Bore and Stroke	mmxmm	108x125			
Compression Ratio		17:1			
Governor		Mechanical			
Fuel Consumption at full load	L/hr	14.9			
Fuel Tank Capacity	Litre	Open: 154/Canopy: 154			
Oil Capacity	Litre	14			
Coolant Capacity	Litre	20			
Radiator Cooling Air	m³/min	180			
Air Intake – Engine	m³/min	6.321			
Exhaust Gas Flow	m³/min	16.2			

✓ Heavy duty Aksa diesel engine

✓ Four stroke, water cooled, turbocharged

✓ Direct injection fuel system

✓ Mechanical Governor system

- ✓ 12/24 V D.C. starter and charge alternator
 ✓ Replaceable fuel filter, oil filter and dry element air filter
- Cooling radiator and fan \checkmark
- Starter battery (with lead acid) including Rack and Cables \checkmark
- Flexible fuel connection hoses and manual oil sump drain valve
- Industrial capacity exhaust silencer and steel bellows \checkmark
- Jacket water heater(at automatic models)
 Operation manuals and circuit diagram documents

ALTERNATOR

Design	Brushless single bearing, revolving field
Stator	2/3 pitch
Rotor	Single bearing, flexible disc
Insulation System	Class H
Standard Temperature Rise	125 - 163°C Continuous
Exciter Type	Self Excited
Phase Rotation	A (U), B (V), C (W)
Alternator Cooling	Direct drive centrifugal blower fan
AC Waveform Total Harmonic Distortion	No load < 1.5%. Non distorting balanced linear load < 5%
Telephone Influence Factor (TIF)	<50 per NEMA MG1-22.43
Telephone Harmonic Factor (THF)	<2%

✓ Brushless, single bearing system, flexible disc, 4 poles

✓ Insulation class H

✓ Standard degree of protection IP21 (*IP22/IP23 is availab.)

✓ Self-exciting and self-regulating

- ✓ Impregnation with tropicalised epoxy varnish
- Solid state Automatic Voltage Regulator
 Stator winding with 2/3 pitch for improved harmonics

CONTROL SYSTEM

Control supervision and protection panel is mounted on the genset base frame. The control panel is equipped as follows:

1. Auto Mains Failure Control Panel

Panel equipments:

- ✓ Control with AMF module
- ✓ Static battery charger
- ✓ Emergency stop push button

a) Generating set control module DSE 6020 features:

- ✓ The module is used to monitor main supply and
- starts and stops of a standby generating set
- ✓ Micro-processor based design
- ✓ Automatic control of main and generator contactors
- Monitors engine performance and AC power output LED ~ alarm indication
- ✓ Front panel configuration of timers and alarm trip points
- CAN and magnetic pick-up versions(specify on ordering)
- ✓ 4 digital inputs/3 analogue inputs
- 6 outputs(4 configurable on Magnetic Pick-up, 6 configurable on ✓ CANbus version)
- ✓ Easy push button control STOP/RESET - MANUAL - AUTO - TEST - START

OPTIONAL EQUIPMENTS

3/4 Pole Output Circuit Breaker

✓ Anti-condensation Heater

b) Metering via LED display:

- ✓ Generator Volts (L-L / L-N)
- Engine oil pressure (PSI-Bar)
- Generator Ampere (L1,L2,L3) ✓
- Engine temperature (° C&° F) 1
- √ Generator Frequency (Hz)
- Plant battery volts ~
- Engine hours run

Diesel Engine

✓Oil heater

Alternator

✓ Mains Volts (Ph-Ph/Ph-N)

Panel

Generator kVA

Generator kW

Generator Cos (o)

- ✓ Charge ammeter
- ✓ Transfer Switch 3Pole
- ✓ Transfer Switch 4 Pole
- ✓ Earth Fault ,single set

Accessories

- ✓ Bulk fuel tank
- ✓ Automatic filling system
- ✓ Fuel-water separator filter
- ✓ Low fuel level alarm
- ✓ Residential silencer
- ✓ Enclosure or sound proof canopy
- ✓ Trailer
- ✓ Manual oil drain pump
- ✓ Tool kit for maintenance

c) Alarms:

- Over and Under Speed
- Low and High Battery Volt.
- Start and Stop Failure
- Charge fail
- Over Current
- Under / Over Generator Voltage

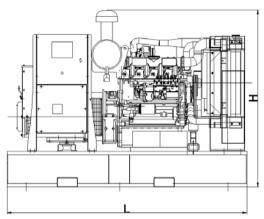
DSE 6020

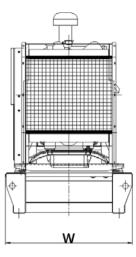
- Low Oil Pressure ~
- Emergency stop ✓ High engine temperature

d) LED Indications

- ✓ Mains available
- ✓ Generator available
- ~ Mains on load
- Generator on load

CHASSIS





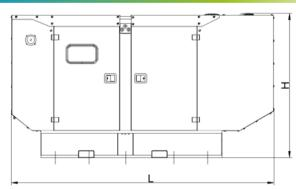
The complete gen-set is mounted as whole on a heavy-duty fabricated, steel base frame

- Anti-vibration pads are fixed between the engine/ alternator feet and the base frame \checkmark
- \checkmark
- Base frame design incorporates an integral fuel tank (Up to 750 kVA) The generating set can be lifted or carefully pushed / pulled by the base frame
- Dial type fuel gauge and drain plug on the fuel tank \checkmark
- ✓ Forklift pockets within base frame (up to 500kVA)

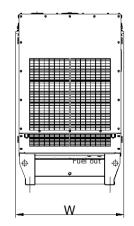
DIMENSIONS

OPEN TYPE							
DIMENSIONS (LxWxH)	mm	1883x900x1340					
DRY WEIGHT	kg	1030					
SOUND ATTENUATED TYPE							
DIMENSIONS (LxWxH)	mm	2494x963x1542					
DRY WEIGHT	kg	1350					

CANOPY



- All canopy parts are designed with modular principles
- Without welding assembly √
- ✓ Doors on each side
- All metal canopy parts are painted by electrostatic ✓ polyester powder paint



- Exhaust silencer is protected against environment influences
- Thermally insulated engine exhaust system ✓
- ✓ Emergency stop push button is installed outside of the canopy
- Easy lifting and moving ✓
- √ Easy maintenance and operation

Aksa Power Generation Evren Mah.Gulbahar Caddesi 1.Sokak Gunesli-Istanbul-TURKEY Tel:+90 212 478 66 66 Fax:+90 212 657 55 16 E-mail: aksa@aksapowergen.com www.aksapowergen.com Aksa Power Generation is a member of a www.aksa.com.tr